Engineers India (ENGIND)

Target: ₹ 240 (23%)

Target Period: 12 months

March 22, 2024

Orders pipeline remains robust...

About the stock: Engineers India (EIL), established in 1965, is an Indian public sector Navratna company, primarily present into two segments - Engineering Consultancy and LSTK (Lump Sum Turnkey). EIL's business operations span the hydrocarbon value chain as well as diversified areas of Metallurgy, Infrastructure, Bio Fuels & Green Hydrogen. The company is also present in international markets such as Middle East, Africa, South Asia & Central Asia

• In FY23, Turnkey and consultancy segments contributed 57% & 43% to total revenues. Order backlog as of Dec-2023 stood at ₹ 7991 crore (2.4x TTM revenue), of which ~59% is contributed by consultancy contract

Investment Rationale:

CMP: ₹ 196

- Healthy order book position with solid track record: EIL's order backlog stood at ₹7991 crore as of Dec-23 end (2.4x TTM revenues), giving strong revenue growth visibility in the coming period. Order inflows remains strong at ~₹ 3046 crore in 9MFY24 (Turnkey/Consultancy: 54%/46%), mainly driven by hydrocarbons segment (62% of total inflows) with balance from chemicals, fertilizers, metals, power and infra. Hydrocarbons, where the company has solid track record of executing many projects, continues to be the core focus area and expected to drive order inflows in medium-term led by strong traction visible through tenders floated in refinery, petrochemical segments. For FY24E, management is confident of achieving order inflows of ₹ 4700-5000 crore in FY24E with revenue growth of ~10% (vs 1% YoY in 9MFY24)
- Recovery in consultancy segment with focus on foraying into newer growth segments provide strong visibility: Order Consultancy segment, which contributes ~43% to total revenues, drives the overall profitability of the company (as EBIT margin in consultancy is at ~27% vs. 3-5% in turnkey segment). We believe that this segment is expected to witness significant recovery led by execution of existing contracts and healthy orders pipeline in domestic & international markets. Apart from the existing core areas, company is looking for newer growth segments like green hydrogen, ammonia, bio-fuels, coal gasification, defence etc in margin-accretive consultancy segment. These new segments provide huge orders opportunity for EIL over the next 3-5 years. Moreover, focus is also on gaining orders from international markets (which contribute ~30% to the total consultancy orders) like South America, Middle-East, Africa

Rating and Target Price

- We believe that company's financial performance to improve significantly over FY23-25E (as compared to muted performance during FY20-23), led by improvement in execution of healthy order-book, strong order inflow opportunity and recovery in high-margin consultancy business
- Valuation at 18.8x P/E on FY26E basis looks attractive given the strong visibility on earnings growth in the coming period. We recommend BUY on EIL with target price of ₹ 240 per share (based on 23x FY26E EPS)



BU



Particulars	
Particular	Amount
Market Capitalisation (Rs Crore)	11,016
FY23 Debt (Rs Crore)	0
FY23 Cash (Rs Crore)	1,096
EV (Rs Crore)	9,920
52 Week H/L (Rs)	274/70
Equity Capital (Rs Crore)	281.0
Face Value	5

Shareholding pattern						
	Mar-23	Jun-23	Sep-23	Dec-23		
Promoter	51.3	51.3	51.3	51.3		
FII	8.0	7.7	7.9	7.6		
DII	15.8	18.5	17.2	15.5		
Others	24.9	22.5	23.6	25.6		



Key risks

- (i) Dependent on govt contracts
- ii) Slowdown in capex
- iii) Delays in execution

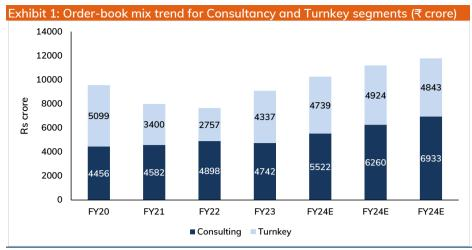
Research Analyst

Chirag Shah shah.chirag@icicisecurities.com

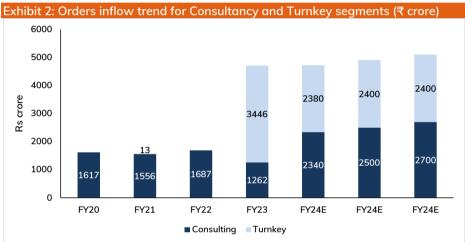
Vijay Goel vijay.goel@icicisecurities.com

Key Financial Su	mmary								
(Rs crore)	FY20	FY21	FY22	FY23	3 year CAGR (FY20-23)	FY24E	FY25E	FY26E	3 year CAGR (FY23-26E)
Revenue	3,237	3,144	2,913	3,330	1.0	3,538	3,978	4,508	10.6
EBITDA	453	350	344	308	(12.0)	359	450	538	20.4
EBITDA Margin (%	14.0	11.1	11.8	9.3		10.1	11.3	11.9	
Net Profit	424	249	140	346	(6.5)	393	488	587	19.2
EPS (I)	7.5	4.4	2.5	6.2		7.0	8.7	10.4	
P/E (x)	26.0	30.4	79.0	31.8		28.0	22.6	18.8	
EV/EBITDA (x)	17.2	26.4	27.1	31.2		25.3	19.2	15.2	
RoCE (%)	20.5	22.8	22.2	23.8		21.7	23.6	24.8	
RoE (%)	17.6	20.7	7.9	17.7		18.1	20.2	21.7	

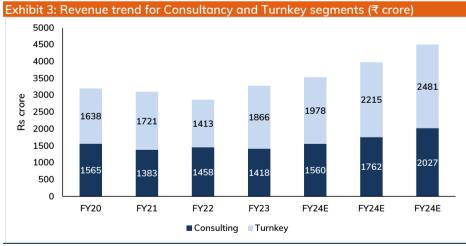
Source: Company, ICICI Direct Research



Source: Company, ICICI Direct Research



Source: Company, ICICI Direct Research



Source: Company, ICICI Direct Research

Financial summary

Exhibit 4: Profit and loss statement					
(Year-end March)	FY23	FY24E	FY25E	FY26E	
Revenue	3,330	3,538	3,978	4,508	
% Growth	14.3	6.2	12.4	13.3	
Other income	164	198	238	285	
Total Revenue	3,494	3,736	4,215	4,793	
Employee Expenses	953	987	1,086	1,194	
Other expenses	2,068	2,192	2,442	2,776	
Total Operating Expenditure	3,022	3,179	3,528	3,970	
Operating Profit (EBITDA)	308	359	450	538	
% Growth	(10.4)	16.4	25.4	19.6	
Interest	2	3	3	3	
PBDT	471	554	684	820	
Depreciation	26	32	36	40	
PBT before Exceptional Items	446	522	649	780	
Total Tax	101	130	162	195	
PAT before MI	344	391	486	585	
PAT	346	393	488	587	
% Growth	148.2	13.6	24.1	20.2	
EPS	6.2	7.0	8.7	10.4	

Source: Company, ICICI Direct Research

Exhibit 5: Cash flow statem	ent			₹ crore
(Year-end March)	FY23	FY24E	FY25E	FY26E
Profit after Tax	346.3	393.5	488.5	587.2
Depreciation	25.7	31.8	35.8	39.7
Interest	1.5	3.0	3.0	3.0
Cash Flow before WC changes	373.5	428.3	527.3	629.9
Changes in inventory	1.2	(0.9)	(0.2)	0.0
Changes in debtors	18.3	(41.7)	(52.6)	(63.3)
Changes in loans & Advances	(2.1)	(2.9)	(0.6)	(2.8)
Changes in other current assets	(60.4)	0.4	-	(1.0)
Net Increase in Current Assets	(356.4)	63.0	(116.8)	(154.7)
Changes in creditors	26.1	21.8	47.3	57.0
Changes in provisions	(55.4)	55.7	142.3	92.9
Net Increase in Current Liabilitie	4.9	306.1	346.9	356.1
Net CF from Operating activitie	22.0	797.3	757.4	831.3
Changes in deferred tax assets	3.2	-	-	-
(Purchase)/Sale of Fixed Assets	(62.0)	(60.0)	(60.0)	(60.0)
Net CF from Investing activities	(152.3)	(66.3)	(60.0)	(60.0)
Dividend and Dividend Tax	(169.6)	(106.7)	(2.41.7)	(207.0)
	(168.6)	(196.7)	(241.7)	(297.9)
Net CF from Financing Activities	(156.2)	(188.9)	(244.7)	(300.9)
Net Cash flow	(286.5)	542.1	452.7	470.4
Opening Cash/Cash Equivalent	1,382.9	1,096.4	1,638.5	2,091.2
Closing Cash/ Cash Equivalent	1,096.4	1,638.5	2,091.2	2,561.6

Source: Company, ICICI Direct Research

xhibit 6: Balance sheet			₹	crore
(Year-end March)	FY23	FY24E	FY25E	FY26E
Equity Capital	281.0	281.0	281.0	281.0
Reserve and Surplus	1,681	1,887	2,134	2,423
Total Shareholders funds	1,962	2,168	2,415	2,704
Other Non Current Liabilities	28.1	30.0	30.0	31.0
Total Debt	-	-	-	-
Total Liabilities	1,990	2,198	2,445	2,735
Gross Block	407.7	467.7	527.7	587.7
Acc: Depreciation	161.5	193.4	229.2	268.9
Net Block	246.2	274.3	298.5	318.9
Capital WIP	25.9	25.0	25.0	25.0
Total Fixed Assets	272.1	299.3	323.5	343.9
Non Current Assets	549.2	556.9	556.9	557.9
Inventory	1.2	2.1	2.3	2.3
Debtors	367.6	409.4	461.9	525.3
Loans and Advances	14.1	17.0	17.6	20.4
Other Current Assets	398.2	290.1	353.5	440.1
Cash	1,096.4	1,638.5	2,091.2	2,561.6
Total Current Assets	2,500.9	2,980.1	3,549.6	4,174.7
Current Liabilities	346.6	368.4	415.8	472.7
Provisions	734.9	790.6	932.9	1,025.8
Net Current Assets	102.5	275.6	498.2	767.1
Total Assets	1,990	2,198	2,445	2,735

Source: Company, ICICI Direct Research

Exhibit 7: Key ratios				
(Year-end March)	FY23	FY24E	FY25E	FY26E
Per Share Data				
EPS	6.2	7.0	8.7	10.4
Cash per Share	24.8	34.5	42.5	50.9
BV	34.9	38.6	43.0	48.1
Dividend per share	3.0	3.5	4.3	5.3
Dvidend payout ratio	49%	50%	49%	51%
Operating Ratios				
EBITDA Margin	9.3	10.1	11.3	11.9
PAT Margin	10.4	11.1	12.3	13.0
Return Ratios				
RoE	17.7	18.1	20.2	21.7
RoCE	23.8	21.7	23.6	24.8
Valuation Ratios				
EV / EBITDA	31.2	25.3	19.2	15.2
P/E	31.8	28.0	22.6	18.8
EV / Net Sales	2.8	2.4	2.0	1.7
Sales / Equity	1.8	1.7	1.7	1.8
Market Cap / Sales	3.2	2.9	2.6	2.3
Price to Book Value	5.6	5.1	4.6	4.1
Turnover Ratios				
Asset turnover	8.6	8.0	8.0	8.2
Debtors Turnover Ratio	9.3	9.6	9.7	9.7
Creditors Turnover Ratio	10.5	10.4	10.8	10.8
Solvency Ratios				
Debt / Equity	-	-	-	-
Current Ratio	0.5	0.5	0.5	0.5
Quick Ratio	0.5	0.5	0.5	0.5

Source: Company, ICICI Direct Research



RATING RATIONALE

ICICI Direct endeavours to provide objective opinions and recommendations. ICICI Direct assigns ratings to its stocks according to their notional target price vs. current market price and then categorizes them as Buy, Hold, Reduce and Sell. The performance horizon is two years unless specified and the notional target price is defined as the analysts' valuation for a stock

Buy: >15%

Hold: -5% to 15%;

Reduce: -15% to -5%;

Sell: <-15%



Pankaj Pandey

Head - Research

pankaj.pandey@icicisecurities.com

ICICI Direct Research Desk, ICICI Securities Limited, Third Floor, Brillanto House, Road No 13, MIDC, Andheri (East) Mumbai – 400 093 research@icicidirect.com

ANALYST CERTIFICATION

I/We, Chirag Shah, PGDBM, Vijay Goel, PGDBM, Research Analysts, authors and the names subscribed to this report, hereby certify that all of the views expressed in this research report accurately reflect our views about the subject issuer(s) or securities. We also certify that no part of our compensation was, is, or will be directly or indirectly related to the specific recommendation(s) or view(s) in this report. It is also confirmed that above mentioned Analysts of this report have not received any compensation from the companies mentioned in the report in the preceding twelve months and do not serve as an officer, director or employee of the companies mentioned in the report.

Terms & conditions and other disclosures:

ICICI Securities Limited (ICICI Securities) is a full-service, integrated investment banking and is, inter alia, engaged in the business of stock brokering and distribution of financial products. ICICI Securities is Sebi registered stock broker, merchant banker, investment adviser, portfolio manager and Research Analyst. ICICI Securities is registered with Insurance Regulatory Development Authority of India Limited (IRDAI) as a composite corporate agent and with PFRDA as a Point of Presence. ICICI Securities Limited Research Analyst SEBI Registration Number – INH00000990. ICICI Securities Limited SEBI Registration is INZ000183631 for stock broker. Registered Office Address: ICICI Venture House, Appasaheb Marathe Marg, Prabhadevi, Mumbai - 400 025. CIN: L67120MH1995PLC086241, Tel: (91 22) 6807 7100. ICICI Securities is a subsidiary of ICICI Bank which is India's largest private sector bank and has its various subsidiaries engaged in businesses of housing finance, asset management, life insurance, general insurance, venture capital fund management, etc. ("associates"), the details in respect of which are available on www.iciciabank.com.

Investments in securities market are subject to market risks. Read all the related documents carefully before investing.

Registration granted by Sebi and certification from NISM in no way guarantee performance of the intermediary or provide any assurance of returns to investors. None of the research recommendations promise or guarantee any assured, minimum or risk-free return to the investors.

Name of the Compliance officer (Research Analyst): Mr. Atul Agarwal
Contact number: 022-40701000 E-mail Address: complianceofficer@icicisecurities.com

For any queries or grievances: Mr. Prabodh Avadhoot Email address: headservicequality@icicidirect.com Contact Number: 18601231122

ICICI Securities is one of the leading merchant bankers/ underwriters of securities and participate in virtually all securities trading markets in India. We and our associates might have investment banking and other business relationship with a significant percentage of companies covered by our Investment Research Department. ICICI Securities and its analysts, persons reporting to analysts and their relatives are generally prohibited from maintaining a financial interest in the securities or derivatives of any companies that the analysts cover.

Recommendation in reports based on technical and derivative analysis centre on studying charts of a stock's price movement, outstanding positions, trading volume etc as opposed to focusing on a company's fundamentals and, as such, may not match with the recommendation in fundamental reports. Investors may visit icicidirect.com to view the Fundamental and Technical Research Reports.

Our proprietary trading and investment businesses may make investment decisions that are inconsistent with the recommendations expressed herein.

ICICI Securities Limited has two independent equity research groups: Institutional Research and Retail Research. This report has been prepared by the Retail Research. The views and opinions expressed in this document may or may not match or may be contrary with the views, estimates, rating, and target price of the Institutional Research.

The information and opinions in this report have been prepared by ICICI Securities and are subject to change without any notice. The report and information contained herein is strictly confidential and meant solely for the selected recipient and may not be altered in any way, transmitted to, copied or distributed, in part or in whole, to any other person or to the media or reproduced in any form, without prior written consent of ICICI Securities. While we would endeavour to update the information herein on a reasonable basis, ICICI Securities is under no obligation to update or keep the information current. Also, there may be regulatory, compliance or other reasons that may prevent ICICI Securities from doing so. Non-rated securities indicate that rating on a particular security has been suspended temporarily and such suspension is in compliance with applicable regulations and/or ICICI Securities policies, in circumstances where ICICI Securities might be acting in an advisory capacity to this company, or in certain other circumstances.

This report is based on information obtained from public sources and sources believed to be reliable, but no independent verification has been made nor is its accuracy or completeness guaranteed. This report and information herein is solely for informational purpose and shall not be used or considered as an offer document or solicitation of offer to buy or sell or subscribe for securities or other financial instruments. Though disseminated to all the customers simultaneously, not all customers may receive this report at the same time. ICICI Securities will not treat recipients as customers by virtue of their receiving this report. Nothing in this report constitutes investment, legal, accounting and tax advice or a representation that any investment or strategy is suitable or appropriate to your specific circumstances. The securities discussed and opinions expressed in this report may not be suitable for all investors, who must make their own investment decisions, based on their own investment objectives, financial positions and needs of specific recipient. This may not be taken in substitution for the exercise of independent judgment by any recipient. The recipient should independently evaluate the investment risks. The value and return on investment may vary because of changes in interest rates, foreign exchange rates or any other reason. ICICI Securities accepts no liabilities whatsoever for any loss or damage of any kind arising out of the use of this report. Past performance is not necessarily a guide to future performance. Investors are advised to see Risk Disclosure Document to understand the risks associated before investing in the securities markets. Actual results may differ materially from those set forth in projections. Forward-looking statements are not predictions and may be subject to change without notice.

ICICI Securities or its associates might have managed or co-managed public offering of securities for the subject company or might have been mandated by the subject company for any other assignment in the past twelve months.

ICICI Securities or its associates might have received any compensation from the companies mentioned in the report during the period preceding twelve months from the date of this report for services in respect of managing or co-managing public offerings, corporate finance, investment banking or merchant banking, brokerage services or other advisory service in a merger or specific transaction.

ICICI Securities or its associates might have received any compensation for products or services other than investment banking or merchant banking or brokerage services from the companies mentioned in the report in the past twelve months.

ICICI Securities encourages independence in research report preparation and strives to minimize conflict in preparation of research report. ICICI Securities or its associates or its analysts did not receive any compensation or other benefits from the companies mentioned in the report or third party in connection with preparation of the research report. Accordingly, neither ICICI Securities nor Research Analysts and their relatives have any material conflict of interest at the time of publication of this report.

Compensation of our Research Analysts is not based on any specific merchant banking, investment banking or brokerage service transactions.

ICICI Securities or its subsidiaries collectively or Research Analysts or their relatives do not own 1% or more of the equity securities of the Company mentioned in the report as of the last day of the month preceding the publication of the research report.

Since associates of ICICI Securities and ICICI Securities as a entity are engaged in various financial service businesses, they might have financial interests or actual/ beneficial ownership of one percent or more or other material conflict of interest various companies including the subject company/companies mentioned in this report.

ICICI Securities may have issued other reports that are inconsistent with and reach different conclusion from the information presented in this report.

Neither the Research Analysts nor ICICI Securities have been engaged in market making activity for the companies mentioned in the report.

We submit that no material disciplinary action has been taken on ICICI Securities by any Regulatory Authority impacting Equity Research Analysis activities.

This report is not directed or intended for distribution to, or use by, any person or entity who is a citizen or resident of or located in any locality, state, country or other jurisdiction, where such distribution, publication, availability or use would be contrary to law, regulation or which would subject ICICI Securities and affiliates to any registration or licensing requirement within such jurisdiction. The securities described herein may or may not be eligible for sale in all jurisdictions or to certain category of investors. Persons in whose possession this document may come are required to inform themselves of and to observe such restriction.

ICICI Securities | Retail Research