

Monthly Corporate Action Tracker Dossier of key corporate actions in April, 2023

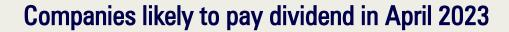
Research Analyst

Raj Deepak Singh rajdeepak.singh@icicisecurities.com

Bharat Chhoda bharat.chhoda@icicisecurities.com

Cheragh Sidhwa cheragh.sidhwa@icicisecurities.com







Announced dividend						
Company	Dividend (%)	Face value (₹)	Dividend (₹/share)	Dividend Yield (%)	Ex-date	
Visaka Industrie	70.0	10.0	7.0	1.8	12-04-2023	
Varun Beverages	10.0	10.0	1.0	0.1	12-04-2023	
India Infr Trust	0.0	100.0	0.0	0.0	12-04-2023	
Britannia Inds.	7200.0	1.0	72.0	1.7	13-04-2023	
Goodluck India	100.0	2.0	2.0	0.5	13-04-2023	
Edelweiss.Fin.	25.0	1.0	0.3	0.5	13-04-2023	
Dhampur Sugar	10.0	10.0	1.0	0.4	18-04-2023	
Dhampur Sugar	50.0	10.0	5.0	2.1	18-04-2023	
Muthoot Finance	220.0	10.0	22.0	2.1	18-04-2023	
Huhtamaki India	100.0	2.0	2.0	1.0	20-04-2023	
Thyrocare Tech.	180.0	10.0	18.0	3.8	20-04-2023	
EID Parry	400.0	1.0	4.0	0.8	21-04-2023	
Nestle India	750.0	10.0	75.0	0.4	21-04-2023	

Source: Capitaline, ICICI Direct Research



Board meetings in April 2023



Company name	Meeting date	Board meeting purpose
Mold-Tek Pack.	12-04-2023	Interim Dividend
Mold-Tek Technol	12-04-2023	Interim Dividend
National Standar	12-04-2023	Quarterly Results
Nestle India	12-04-2023	Interim Dividend
TCS	12-04-2023	Accounts.Final Dividend
Vardhman Special	12-04-2023	Ronus Issue
Avantel	13-04-2023	Accounts, Final Dividend
Infosys	13-04-2023	Quarterly Results, Final Dividend
Prime Securities	13-04-2023	Others.Investments
Rexnord Electr.	13-04-2023	Raising funds through Debt Instr.
Vedanta	13-04-2023	Issue of Debentures
Aashka Hospitals	14-04-2023	Accounts
Bheema Cements	14-04-2023	Quarterly Results
Den Networks	14-04-2023	Quarterly Results
Galactico Corpo.	14-04-2023	Quarterly Results
Tata Metaliks	14-04-2023	Quarterly Results, Final Dividend
Tinplate Co.	14-04-2023	Quarterly Results, Dividend
VJTF Eduservices	14-04-2023	Acquisitions
GTPL Hathway	15-04-2023	Quarterly Results, Final Dividend
HDFC Bank	15-04-2023	Accounts, Final Dividend, Raising funds through Debt Inst
Narbada Gems	15-04-2023	Others
Uday Jewellery	15-04-2023	Change in Other Executives
Angel One	17-04-2023	Quarterly Results,Final Dividend
Hathway Cable	17-04-2023	Quarterly Results
Morganite Crucib	17-04-2023	Quarterly Results
Netwrk.18 Media	17-04-2023	Quarterly Results
TV18 Broadcast	17-04-2023	Quarterly Results
Accelya Solution	18-04-2023	Quarterly Results
Calcom Vision	18-04-2023	Raising funds through Debt Instr.
CRISIL	18-04-2023	Quarterly Results, Interim Dividend

Company name	Meeting date	Board meeting purpose	
ICICI Lombard	18-04-2023	Accounts,Final Dividend	
Lyka Labs	18-04-2023	Conversion	
Mangalam World.	18-04-2023	Accounts, Half Yearly Results, Final Dividend	
Oriental Rail	18-04-2023	Accounts	
Schaeffler India	18-04-2023	Quarterly Results	
Seacoast Ship.	18-04-2023	Quarterly Results	
St Bk of India	18-04-2023	Raising funds through Debt Instr.	
Tata Coffee	18-04-2023	Accounts, Dividend	
Artson Engg.	19-04-2023	Quarterly Results	
Bannari Amm Spg.	19-04-2023	Raising funds through Debt Instr.	
Benares Hotels	19-04-2023	Accounts, Final Dividend	
Mastek	19-04-2023	Accounts, Final Dividend	
Tata Comm	19-04-2023	Accounts, Final Dividend	
Amal	20-04-2023	Accounts	
Cyient	20-04-2023	Quarterly Results, Final Dividend	
HCL Technologies	20-04-2023	Interim Dividend, Accounts	
ICICI Pru Life	20-04-2023	Quarterly Results	
Intl. Travel Hse	20-04-2023	Others	
ION Exchange	20-04-2023	Postal Ballot, Stock Split	
Orient Green	20-04-2023	Accounts	
Oriental Hotels	20-04-2023	Accounts, Dividend	
Rajnish Wellness	20-04-2023	Others	
TTK Healthcare	20-04-2023	Delisting of Shares	
Adit.Birla Money	21-04-2023	Quarterly Results	
ICICI Bank	22-04-2023	Accounts, Final Dividend	
Ksolves India	23-04-2023	Quarterly Results, Final Dividend	
Mah. Scooters	24-04-2023	Quarterly Results,Dividend	
NELCO	24-04-2023	Quarterly Results,Dividend	
Anant Raj	25-04-2023	Quarterly Results, Final Dividend	
AU Small Finance	25-04-2023	Accounts, Dividend	

5

Board meetings in April 2023



	Board meetir	Board meetings in April 2023			
Company name	Meeting date	Board meeting purpose			
Bajaj Auto	25-04-2023	Final Dividend, Accounts			
Elecon Engg.Co	25-04-2023	Accounts, Final Dividend			
HDFC AMC	25-04-2023	Quarterly Results, Dividend			
Mahindra CIE	25-04-2023	Quarterly Results			
Mahindra Holiday	25-04-2023	Accounts			
Mahindra Life.	25-04-2023	Quarterly Results, Final Dividend			
Nestle India	25-04-2023	Quarterly Results			
Nippon Life Ind.	25-04-2023	Quarterly Results, Dividend			
Tata Consumer	25-04-2023	Accounts, Final Dividend			
Bajaj Finance	26-04-2023	Accounts, Final Dividend			
Hardwyn India	26-04-2023	Stock Split			
HDFC Life Insur.	26-04-2023	Accounts			
L&T Technology	26-04-2023	Accounts, Final Dividend			
Maruti Suzuki	26-04-2023	Accounts, Final Dividend			
Poonawalla Fin	26-04-2023	Accounts,Quarterly Results,Dividend			
SBI Life Insuran	26-04-2023	Accounts			
Syngene Intl.	26-04-2023	Quarterly Results, Final Dividend			
UTI AMC	26-04-2023	Accounts, Final Dividend			
Apcotex Industri	27-04-2023	Quarterly Results			
Axis Bank	27-04-2023	Accounts, Final Dividend, Raising funds through Debt Instr			
Bajaj Finserv	27-04-2023	Accounts, Final Dividend			
Bajaj Holdings	27-04-2023	Quarterly Results, Dividend			
Coforge	27-04-2023	Quarterly Results,Interim Dividend			
LTI Mindtree	27-04-2023	Quarterly Results, Final Dividend			
Mphasis	27-04-2023	Accounts, Final Dividend			
Sh. Digvijay Cem	27-04-2023	Accounts, Dividend			
Swaraj Engines	27-04-2023	Accounts, Final Dividend			
Tech Mahindra	27-04-2023	Accounts, Final Dividend			
Wipro	27-04-2023	Accounts,Quarterly Results			
Atul	28-04-2023	Accounts, Dividend			

	Board meetings in April 2023			
Company name	Meeting date	Board meeting purpose		
eMudhra	28-04-2023	Accounts, Final Dividend		
M & M Fin. Serv.	28-04-2023	Accounts, Dividend		
Mahindra EPC	28-04-2023	Quarterly Results, Accounts		
Ponni Sug.Erode	28-04-2023	Quarterly Results, Dividend		
Ramkrishna Forg.	28-04-2023	Interim Dividend, Accounts		
Star Health Insu	28-04-2023	Accounts		
UltraTech Cem.	28-04-2023	Accounts, Final Dividend		
Varanium Cloud	28-04-2023	Accounts, Half Yearly Results, Final Dividend		
IDFC First Bank	29-04-2023	Accounts		
L G Balakrishnan	29-04-2023	Accounts, Dividend		
Seshasayee Paper	29-04-2023	Accounts, Dividend		
A B B	03-05-2023	Quarterly Results		
Cholaman.lnv.&Fn	03-05-2023	Accounts, Final Dividend		
Blue Star	04-05-2023	Quarterly Results, Final Dividend		
Dabur India	04-05-2023	Accounts,Final Dividend		
Exide Inds.	08-05-2023	Accounts, Final Dividend		
Kansai Nerolac	08-05-2023	Quarterly Results,Dividend		
Pidilite Inds.	08-05-2023	Accounts, Dividend		
Castrol India	09-05-2023	Quarterly Results		
JM Financial	09-05-2023	Accounts, Final Dividend		
Rain Industries	09-05-2023	Quarterly Results,Interim Dividend		
BASF India	10-05-2023	Accounts, Dividend		
Bosch	10-05-2023	Accounts, Final Dividend		
Dr Reddy's Labs	10-05-2023	Accounts, Final Dividend		
Novartis India	10-05-2023	Accounts, Dividend		
Alkyl Amines	11-05-2023	Accounts, Final Dividend		
Asian Paints	11-05-2023	Accounts, Final Dividend		
Chola Financial	12-05-2023	Accounts, Final Dividend		
Max Financial	12-05-2023	Accounts		

Source: Capitaline, ICICI Direct Research

6







		Stock split		
Company Name	Ratio	Face value before split	Face value after split	Record date
Tips Industries	1:10	10.0	1.0	21-04-2023
Mufin Green	1:2	2.0	1.0	15-04-2023
Visaka Industrie	1:5	10.0	2.0	NA
Sera Investments	1:5	10.0	2.0	NA
Radhika Jeweltec	1:5	10.0	2.0	NA
IFL Enterprises	1:10	10.0	1.0	21-04-2023
Varanium Cloud	1:2	10.0	5.0	NA

Source: Capitaline, ICICI Direct Research

Right issue					
Company Name	Issue Price	Ratio	Ex - Rights Date		
Som Distilleries	140.00	10:211	13-04-2023		
Rushil Decor	162.00	1:3	13-04-2023		
Prerna Infra.	20.00	2:1	21-04-2023		

Source: Capitaline, ICICI Direct Research







Major stakeholder's activity in March 2023					
Company	No of shares Bought/Sold (In lakhs)	Total Equity (In lakhs)	Net change % of tota (%)		
CESC	52.2	13255.7	0.4		
UPL	15.5	7506.1	0.2		
Trident	123.9	50959.6	0.2		
Transport Corp.	15.8	775.6	2.0		
Biocon	-229.3	12006.0	-1.9		
Devyani Intl.	-362.7	12049.6	-3.0		
Kalyan Jewellers	-262.1	10300.5	-2.5		
Delhivery	-280.0	7287.2	-3.8		

Source: Capitaline, ICICI Direct Research

Key Highlights

- ❖SBI Funds Management purchased 52.2 lakh shares (0.4%) of CESC
- ❖Suresight Ventures purchased 15.5 lakh shares (0.2%) of UPL
- ❖Rajinder Gupta & PACs purchased 123.9 lakh shares (0.2%) of Trident
- ❖HDFC Asset Management purchased 15.8 lakh shares (2.0%) of Transport Corporation
- ❖ Arohi Asset Management Pte sold 229.3 lakh shares (1.9%) of Biocon
- ❖ Dunearn Investments (Mauritius) Pte sold 362.7 lakh shares (3.0%) of Devyani International
- ❖ Highdell Investment sold 262.1 lakh shares (2.5%) of Kalyan Jewellers
- ❖SVF Doorbell (Cayman) sold 280 lakh shares (3.8%) of Delhivery



Preferential allotment in March 2023



On a month on month (MoM) basis, the momentum related to raising money (in terms of number of companies) through preferential allotment increased in March 2023. Total 31 companies raised capital through the preferential allotment route in March 2023 compared to 22 companies in February 2023. Piramal Enterprise, IDFC First Bank, Hind Rectifiers, Lyka Labs and Peninsula Land were among major companies that raised capital through preferential allotment in March 2023. Overall, preferential allotment declined as a funding route over CY17-19. For full year CY18, 223 companies had raised capital through preferential allotment compared to 243 companies in CY17 and 142 companies for CY19. For CY20, 156 companies raised capital through preferential allotment. In CY21 preferential allotment gained traction as 264 companies raised capital through preferential allotment, however for CY22 the momentum has been muted with 184 companies raising capital through preferential allotment.

Preferential allotment in March 2023							
Company	No.of Eq. Shares Face Value Issue Price		Issue Price	e Issued To	Issued Category	Date of allotment	
	(in crore)	(₹)	(₹)				
Peninsula Land	1.5	2.0	14.0	Miranda Tools Private Limited	Private Placement Basis	22-03-2023	
Piramal Enterp.	0.0	0.0	0.0	NA	Private Placement	10-03-2023	
Dynamatic Tech.	0.0	10.0	2509.0	AL Mehwar Commercial Investments LLC (NOOSA) & PACs	Non-Promoter Group	20-03-2023	
Lyka Labs	0.2	10.0	139.5	lpca Laboratories Limited	NA	15-03-2023	
Hind Rectifiers	0.1	2.0	0.0	Suramya Saurabh Nevatia	NA	29-03-2023	
Prec. Wires (I)	0.3	1.0	73.4	Four Dimension Securities (India) Limited	Non Promoter	27-03-2023	
Prec. Wires (I)	0.3	1.0	73.4	Singularity Holdings Limited	Non Promoter	27-03-2023	
Data Pattern	0.4	2.0	1220.3	NA	QIP	13-03-2023	
IDFC First Bank	37.8	10.0	58.2	IDFC Financial Holding Company Ltd	Promoter	23-03-2023	
Bharat Wire	0.3	10.0	125.0	M/s Gyanshankar Investments and Trading Company Pvt Ltd	Promoter	25-03-2023	
Empyrean Cashews	0.3	10.0	257.0	ano Investment Opportunities Fund & Ecotek General Trading LL(Non-Promoter	18-03-2023	
Virtuoso Optoel.	0.1	10.0	142.5	Ashish Kacholia	Non-Promoter	01-03-2023	
Virtuoso Optoel.	0.1	10.0	142.5	Bengal Finance & Investment Pvt. Ltd.	Non-Promoter	01-03-2023	

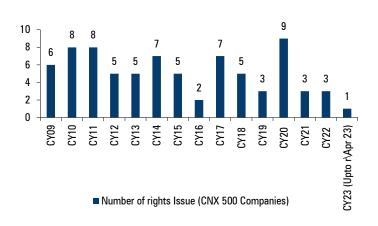
Source: Capitaline, ICICI Direct Research



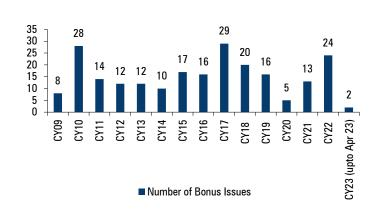
Historical trend of rights and bonus issues



Number of rights issues- CNX 500



Number of bonus issues- CNX 500



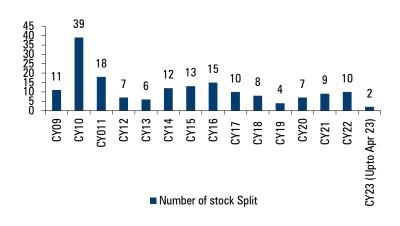
Key Highlights

- ❖ Of the CNX 500 companies, three used the rights issue method to raise capital in CY21 and CY22
- ❖ Total 24 companies had announced a bonus issue in CY22 compared to 13 in CY21

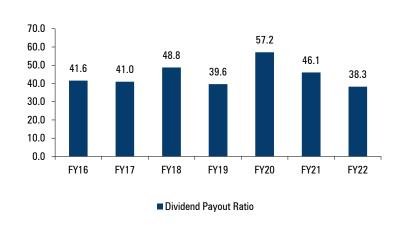
Historical trend of stock splits and dividend payouts



Number of stock splits- CNX 500



Average dividend payout ratio (%) for CNX 500



Key Highlights

- ❖ Ten companies had announced a stock split in CY22 compared to nine in CY21
- ❖ Average dividend payout ratio declined to 38.3% in FY22





Pankaj Pandey

Head – Research pankaj.pandey@icicisecurities.com
ICICI Direct Research Desk,
ICICI Securities Limited,
1st Floor, Akruti Trade Centre,
Road no.7, MIDC
Andheri (East)
Mumbai – 400 093
research@icicidirect.com

Disclaimer



ANALYST CERTIFICATION

I/We, Raj Deepak Singh B.E, MBA (Finance), Bharat Chhoda, MBA, Cheragh Sidhwa, MBA, Research Analysts, authors and the names subscribed to this report, hereby certify that all of the views expressed in this research report accurately reflect our views about the subject issuer(s) or securities. We also certify that no part of our compensation was, is, or will be directly or indirectly related to the specific recommendation(s) or view(s) in this report. It is also confirmed that above mentioned Analysts of this report have not received any compensation from the companies mentioned in the report in the preceding twelve months and do not serve as an officer, director or employee of the companies mentioned in the report.

Terms & conditions and other disclosures:

ICICI Securities Limited (ICICI Securities) is a full-service, integrated investment banking and is, inter alia, engaged in the business of stock brokering and distribution of financial products.

ICICI Securities is Sebi registered stock broker, merchant banker, investment adviser, portfolio manager and Research Analyst. ICICI Securities is registered with Insurance Regulatory Development Authority of India Limited (IRDAI) as a composite corporate agent and with PFRDA as a Point of Presence. ICICI Securities Limited Research Analyst SEBI Registration Number – INH000000990. ICICI Securities Limited SEBI Registration is INZ000183631 for stock broker. ICICI Securities is a subsidiary of ICICI Bank which is India's largest private sector bank and has its various subsidiaries engaged in businesses of housing finance, asset management, life insurance, general insurance, venture capital fund management, etc. ("associates"), the details in respect of which are available on www.icicibank.com.

ICICI Securities is one of the leading merchant bankers/ underwriters of securities and participate in virtually all securities trading markets in India. We and our associates might have investment banking and other business relationship with a significant percentage of companies covered by our Investment Research Department. ICICI Securities and its analysts, persons reporting to analysts and their relatives are generally prohibited from maintaining a financial interest in the securities or derivatives of any companies that the analysts cover.

Recommendation in reports based on technical and derivative analysis centre on studying charts of a stock's price movement, outstanding positions, trading volume etc as opposed to focusing on a company's fundamentals and, as such, may not match with the recommendation in fundamental reports. Investors may visit icicidirect.com to view the Fundamental and Technical Research Reports.

Our proprietary trading and investment businesses may make investment decisions that are inconsistent with the recommendations expressed herein.

ICICI Securities Limited has two independent equity research groups: Institutional Research and Retail Research. This report has been prepared by the Retail Research. The views and opinions expressed in this document may or may not match or may be contrary with the views, estimates, rating, and target price of the Institutional Research.

The information and opinions in this report have been prepared by ICICI Securities and are subject to change without any notice. The report and information contained herein is strictly confidential and meant solely for the selected recipient and may not be altered in any way, transmitted to, copied or distributed, in part or in whole, to any other person or to the media or reproduced in any form, without prior written consent of ICICI Securities. While we would endeavour to update the information herein on a reasonable basis, ICICI Securities is under no obligation to update or keep the information current. Also, there may be regulatory, compliance or other reasons that may prevent ICICI Securities from doing so. Non-rated securities indicate that rating on a particular security has been suspended temporarily and such suspension is in compliance with applicable regulations and/or ICICI Securities policies, in circumstances where ICICI Securities might be acting in an advisory capacity to this company, or in certain other circumstances.

This report is based on information obtained from public sources and sources believed to be reliable, but no independent verification has been made nor is its accuracy or completeness guaranteed. This report and information herein is solely for informational purpose and shall not be used or considered as an offer document or solicitation of offer to buy or sell or subscribe for securities or other financial instruments. Though disseminated to all the customers simultaneously, not all customers may receive this report at the same time. ICICI Securities will not treat recipients as customers by virtue of their receiving this report. Nothing in this report constitutes investment, legal, accounting advice or a representation that any investment or strategy is suitable or appropriate to your specific circumstances. The securities discussed and opinions expressed in this report may not be suitable for all investors, who must make their own investment decisions, based on their own investment objectives, financial positions and needs of specific recipient. This may not be taken in substitution for the exercise of independent judgment by any recipient. The recipient should independently evaluate the investment risks. The value and return on investment may vary because of changes in interest rates, foreign exchange rates or any other reason. ICICI Securities accepts no liabilities whatsoever for any loss or damage of any kind arising out of the use of this report. Past performance is not necessarily a guide to future performance. Investors are advised to see Risk Disclosure Document to understand the risks associated before investing in the securities markets. Actual results may differ materially from those set forth in projections. Forward-looking statements are not predictions and may be subject to change without notice.

ICICI Securities or its associates might have managed or co-managed public offering of securities for the subject company or might have been mandated by the subject company for any other assignment in the past twelve months.

ICICI Securities or its associates might have received any compensation from the companies mentioned in the report during the period preceding twelve months from the date of this report for services in respect of managing or comanaging public offerings, corporate finance, investment banking or merchant banking, brokerage services or other advisory service in a merger or specific transaction.

ICICI Securities or its associates might have received any compensation for products or services other than investment banking or merchant banking or brokerage services from the companies mentioned in the report in the past twelve months.

ICICI Securities encourages independence in research report preparation and strives to minimize conflict in preparation of research report. ICICI Securities or its associates or its analysts did not receive any compensation or other benefits from the companies mentioned in the report or third party in connection with preparation of the research report. Accordingly, neither ICICI Securities nor Research Analysts and their relatives have any material conflict of interest at the time of publication of this report.

Compensation of our Research Analysts is not based on any specific merchant banking, investment banking or brokerage service transactions.

ICICI Securities or its subsidiaries collectively or Research Analysts or their relatives do not own 1% or more of the equity securities of the Company mentioned in the report as of the last day of the month preceding the publication of the research report.

Since associates of ICICI Securities and ICICI Securities as a entity are engaged in various financial service businesses, they might have financial interests or actual/ beneficial ownership of one percent or more or other material conflict of interest various companies including the subject company/companies mentioned in this report.

ICICI Securities may have issued other reports that are inconsistent with and reach different conclusion from the information presented in this report.

Neither the Research Analysts nor ICICI Securities have been engaged in market making activity for the companies mentioned in the report.

We submit that no material disciplinary action has been taken on ICICI Securities by any Regulatory Authority impacting Equity Research Analysis activities.

This report is not directed or intended for distribution to, or use by, any person or entity who is a citizen or resident of or located in any locality, state, country or other jurisdiction, where such distribution, publication, availability or use would be contrary to law, regulation or which would subject ICICI Securities and affiliates to any registration or licensing requirement within such jurisdiction. The securities described herein may or may not be eligible for sale in all jurisdictions or to certain category of investors. Persons in whose possession this document may come are required to inform themselves of and to observe such restriction.